



ALDO Access Panels



The ALDO access panel is a economical and well-priced metal door used to provide access to building services. The ALDO access panel has the versatility to be specified with insulation, fire rating, acoustic reduction making it a firm favourite access panel choice for contractors and specifiers alike.

A revolutionary, spring-loaded, invisible keyhole system comes as standard with the ALDO access panel and it also features full-length piano hinges on the large panels and CISCO's unique pivot hinges on the smaller panels.





CONFIGURATIONS & SIZES



Single

mm Heigl

Widt


Double


Max


2200

1500

	Min	Max	_	mm	Min
ht	150	1930	_	Height	300
h	150	850		Width	690










ALDO² Access Panels




The ALDO² access panel is a economical and well-priced metal door used to provide access to building services. The ALDO² access panel has the versatility to be specified with insulation, fire rating, acoustic reduction making it a firm favourite access panel choice for contractors and specifiers alike.

A revolutionary, spring-loaded, invisible keyhole system comes as standard with the ALDO² access panel and features CISCO's unique pivot hinges.





CONFIGURATIONS & SIZES



Single

mm

Heig Widt Double

	Min	Max	mm	Min	Max
ht	300	2200	Height	300	1900 / 2513
:h	213	900	Width	500	2048 / 1548



